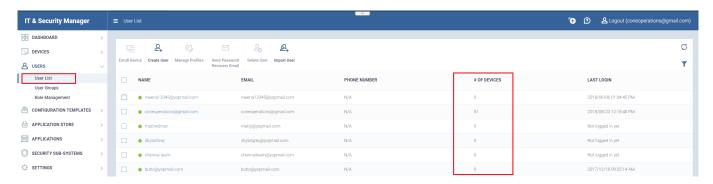
- Admins can enroll multiple devices for a single user in ITSM
- · Supported device operating systems include Android, iOS, Windows, Mac and Linux
- The following article explains how to find out what devices belong to a specific user

Process in brief

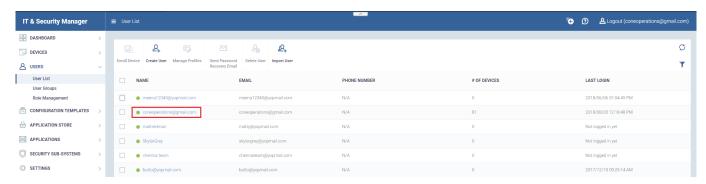
- Log into C1
- Click 'Applications' > 'IT and Security Manager'
- Click 'Users' > 'User List'
- · Click the name of the user whose devices you want to find
- Click the 'Associated Devices' tab to view the user's devices

Process in detail

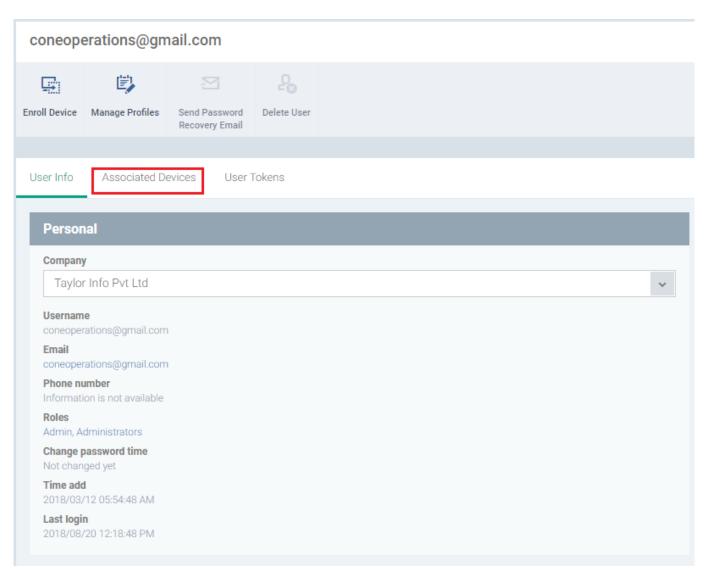
- Login into C1 then click 'Applications' > 'IT and Security Manager'
- Click 'Users' > 'User List'
 - o The '# Devices' column shows how many devices are associated with each user
 - Search for a user Click the funnel icon above the table on the right



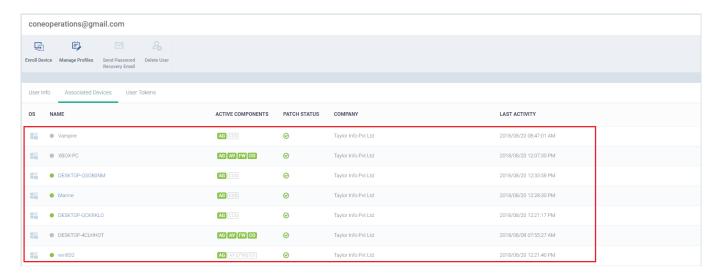
• Click on the name of the user whose devices you want to view:



• Click 'Associated Devices' in the 'User Info' screen:



• This will list all devices associated with the user:



- Click on a device name to manage the device.
- Click 'Devices' > 'Device List' to manage all devices added to ITSM